








SPACES

To devise interior space projects it is imperative to think about the needs that arise when users live and cohabit in a place that adapts to their daily dynamics and that improves their quality of life.

When developing an interior design solution, the function, form, and activities that users will perform in the space must be clearly defined. With these ideas in mind, the choice of materials to use, the style, the colors, the furniture and the coverings will shape the identity of the space and the user experience.

To inspire this process, **DURAPLAY** presents in this catalog some images that illustrate the visual characteristics, the possibilities of combining and applying materials such as Duramel Sense -our line of Thermally Fused laminated panels- and Duracore veneered panels; which have been thought not only to outline projects, but also to make it possible to create enveloping, welcoming and personalized spaces that provide their users with the best experience.





Duramel WHAT IS IT?

Duramel Sense is a thermally fused laminated panel product line offering a variety of decorative paper designs and textures.

Made with **DURAPLAY** panels (PB / MDF) are ideal for creating furniture or interior architecture projects.

ATTRIBUTES

- » Decorative and versatile
- » Ready to work and machine
- » Makes serial production easier
- » Allows design of high visual impact environments

Thicknesses:

PB: 15/32", 5/8", 11/16", ¾", 1", 1/8" MDF: From 1/8" to 1"

Dimensions:*

4'x 8' (1.22 x 2.44 m) 5'x8' (1.52 x 2.44 m) 5'x10' (1.52 x 3.05 m) 5'x12' (1.52 x 3.66 m) *may vary according to texture Versions: Particleboard (EPA TSCA Title VI Carb P2) MDF (EPA TSCA Title VI, Carb P2)

Textures:

Matte Semi-matte High-gloss Levant (Deep)

TEXTURES:







Matte/Semi-matte

Levant (Deep)

High-gloss

DESIGNS & TEXTURES

	Designs	Matte	Semi-Matte	Levant (Deep)	High-gloss
Whites	Frosty White	*	*	*	*
	White	*	*	*	*
Solids	Light Grey	*	*	*	
	Dark Grey	*	*	*	
	Black	*	*	*	
	Almond	*	*	*	
Clasics	W. Brazzaville	*	*	*	
Contemporaries	Ginger	*	*	*	
	Bunna	*	*	*	
	Nuuk	*	*	*	
	Grisalla	*	*	*	
	Storm	*	*	*	



The colors and designs in this catalog may present a slight variation



Duracore WHAT IS IT?

Duracore veneered panels provide your projects with exclusivity and beauty due to the unique and unrepeatable patterns, grains and tones of tree species, and the type of cut of every single sheet.

ATTRIBUTES

- » Beauty and durability
- » Provides warm look
- » High-end finishes and elegance
- » Portfolio with the most recognized species in the market

 Thicknesses:

 PB:
 15/32" to 11/8

 MDF:
 1/8" to 3/4"

 Lamcore:
 1/8" to 3/4"

Dimensions:* 4'x 8' (1.22 x 2.44 m)

Versions: Particleboard (EPA TSCA Title VI Carb P II) MDF (EPA TSCA Title VI Carb PII) Lamcore (EPA TSCA Title VI Carb PII)

Especies: Rotary: Sliced: Ash Alder Maple Red Oak Birch Beech Red Oak Okume WP Cherry Walnut

The application images shown in the catalog are referential





1. Kitchens

- **2.** Bathrooms
- **3.** Closets
- **4.** Entertainment centers
- **5.** Rooms
- 6. Bedrooms
- 7. Laundry Rooms
- 8. Offices / Desks




KITCHENS










Light Grey














BATHROOMS

























CLOSETS





Duramel





















ENTERTAINMENT CENTERS





Grisalla







Duramel





Red Oak










Bunna



Storm




ROOMS





















BEDROOMS






Duramel

White Frosty










Walnut









G 0 <u>80</u> 3 00

LAUNDRY ROOMS











Duramel Sense White



Cherry

OFFICES / DESKS







Maple





Duramel

White





